

## **LINDEN CITY**

SCHOOL SYSTEM SNAPSHOT: 2020 EDITION\* P.O. Box 480609 | Linden, AL 36748 | (334) 295-8802

Superintendent Board Members Dr. Timothy Thurman Ola Ford, Dorothy Gamble, Xonome Bryant, Donte' Dukes, Glenda Brown Hayes

### By the Numbers

E

	Schools <sup>1</sup>	3
	Students/ADM <sup>2</sup>	463
4	Free & Reduced Lunch	64%
	Community Eligibility Program	<b>68</b> %
	Number of Route Buses <sup>3</sup>	4
	State-Funded Buses <sup>4</sup>	25%
	Students Bused	258
Å	Full-Time Employees	69
	Teachers	33
	Principals/ Assistant Principals	3
	Counselors	2
	Librarians	2
	Other Certified Employees	3
	Support Personnel	26
Schools	with enrollment, including Alternative and Career Technical Ec	ducation

<sup>1</sup> Schools with enrollment, including Alternative and Career Technical Education <sup>2</sup> Average Daily Membership

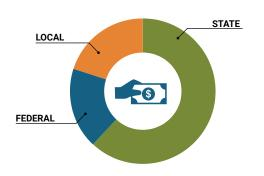
- <sup>3</sup> Data collected in FY16 and used for FY18 funding
- <sup>4</sup> Percent of school system bus fleet renewal eligible for state funding
- <sup>5</sup> Calculation excludes Transportation Fleet Renewal and Public School Fund Capital Outlay
- <sup>6</sup> 2017-2018 NEA Rankings of the States

\$359,584 4.85 Cost of One Month's Number of Months **Operation**<sup>5</sup> **Reserve Balance Compare Your School System Total Per-Pupil Expenditures (PPE)** LINDEN CITY \$11,460 ALABAMA AVERAGE \$9,901 ALABAMA LOWEST SYSTEM \$5,913 \$13,445 ALABAMA HIGHEST SYSTEM UNITED STATES AVERAGE<sup>6</sup> \$12,602 Linden City Per Pupil Expenditures Federal PPE Rank \_\_\_\_\_ 6 State PPE Rank \_\_\_\_\_15 Local PPE Rank \_\_\_\_\_61 Per Pupil Expenditures among 137 systems

**OVERALL SYSTEM RANK** 

## **School System Revenue**

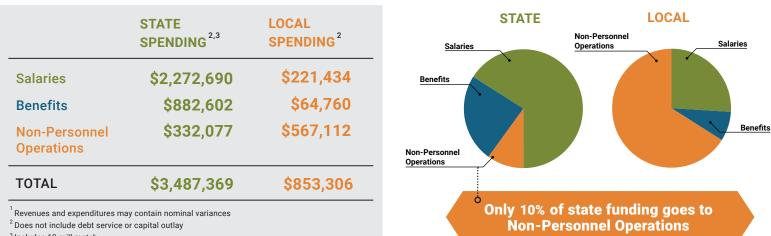
#### How was your school system funded?<sup>1</sup>





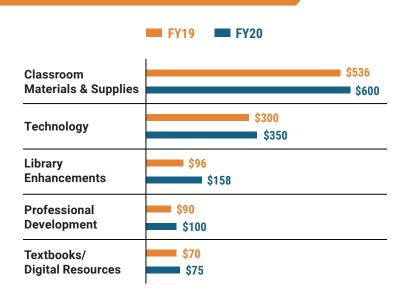
## **School System Spending**

### How did your school system spend state & local dollars?



<sup>3</sup> Includes 10-mill match





#### **Educational Advancement** & Technology Fund<sup>4</sup>



<sup>4</sup>These one-time supplemental funds may be used for repairs and deferred maintenance, classroom instructional supplies, insurance for facilities, transportation, technology and school safety measures.

# System Debt

#### TOTAL DEBT<sup>5</sup> \$138,304

DEBT PER STUDENT \$298

<sup>5</sup> The debt totals in system audit reports may differ due to audit adjustments

43 South Jackson Street Montgomery, Alabama 36104

1-800-562-0601 | AlabamaSchoolBoards.org

У @AlaSchoolBoards 🛛 f Facebook.com/AlabamaSchoolBoards



Sally Smith, J.D. **Executive Director** 

Lissa Tucker, J.D. Director of Government Relations